





Punctuality & reliability

59% † +4 pts since 2013 are satisfied with the punctuality and reliability of railway travel

Cyprus and Malta have no railway

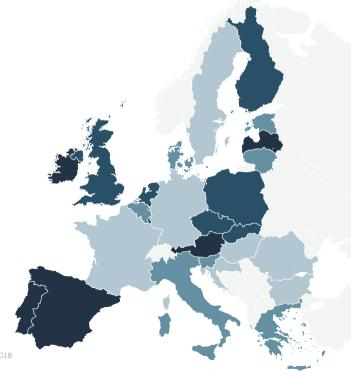
SATISFACTION

>75%

67-75%

50-66%

<50%





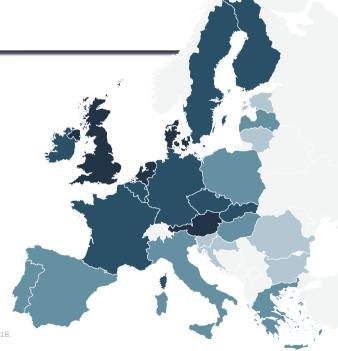


Frequency of trains



Cyprus and Malta have no railway









PROVISION OF INFORMATION



55% ↑+8 pts since 2013

are satisfied with the provision of information during the journey

60%

are satisfied with the provision of information on connecting services with other modes of transport

GETTING TICKETS





75% 1:8 pts since 2013 are satisfied with the ease of buying tickets



64% 1+6 pts are satisfied with the availability of tickets covering the whole journey



62% are satisfied with the tickets using several modes of transport

Source: Flash Eurobarometer 463 - Europeans' satisfaction with passenger rail services. Fieldwork: January - February 2018.





CLEANNESS & MAINTENANCE

56% † +8 pts

are satisfied with the cleanliness and good maintenance of

rail carriages

62% + 5 pts

are satisfied with the cleanliness and good maintenance of stations



AVAILABILITY OF SEATS

68% are satisfied with the

availability of seats on trains







wifi on trains

HANDLING COMPLAINTS | IIIIIIIIIIIIIIII



38% are satisfied with the availability of complaint handling mechanisms

Source: Flash Eurobarometer 463 - Europeans' satisfaction with passenger rail services. Fieldwork: January - February 2018.









are satisfied with the accessibility of stations or platforms



are satisfied with the accessibility of train carriages

41% †+4 pts since 2013

are satisfied with the assistance by railway or station staff









What Europeans have to say about their use of trains



13% OF FUROPEANS ARE **FREQUENT TRAVELLERS**

(IF AT I FAST ONCE A WEFK)

Austria (27%), Germany (22%) and Slovakia (21%) have the highest proportion of frequent travellers

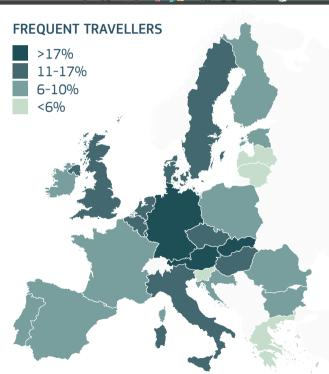








What Europeans have to say about their use of trains





Europeans use rail most frequently

for suburban trips

WEEKLY RAIL TRIPS



|||**||| 5 %** make national or regional trips







What Europeans have to say about **their use of trains**

WHO TRAVELS BY TRAIN?

15-24 years old are the most frequent train travellers

THEY TRAVEL
WEEKLY
BY TRAIN



30% aged 15-24



14% aged 25-39 12% aged 40-54

8%

aged 55+

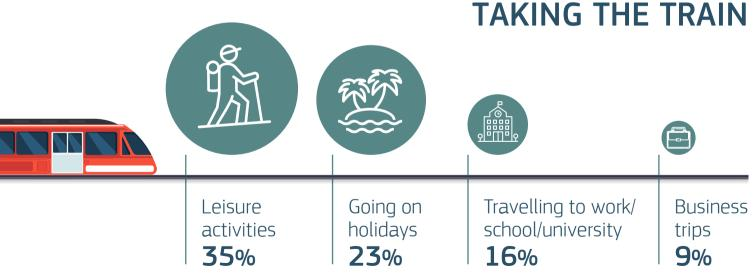






What Europeans have to say about their use of trains

MAIN REASONS FOR TAKING THE TRAIN









What Europeans have to say about their use of trains



Car / motorbike **44%**

