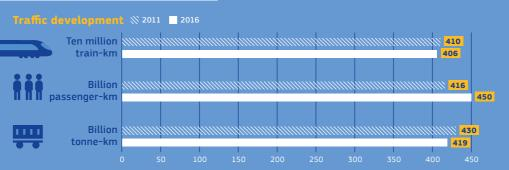


## Passenger traffic increased



Freight is by nature more international than passenger traffic

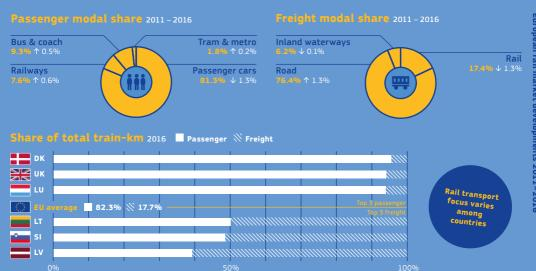
Proportion of international traffic 2016

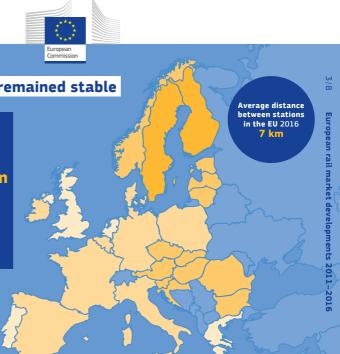


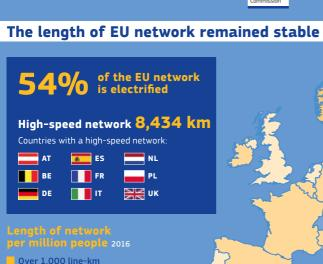




## Rail gained modal share in passenger transport







500 – 1,000 line-km 250 – 500 line-km Under 250 line-km



# More than half passenger services are under PSO



### All services under directly awarded PSO 2016



Note: No data for NL

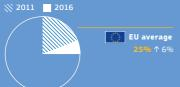


### Both passenger and freight markets are increasingly competitive



#### Passenger market opening

Market shares of competitors in national markets



3 countries with highest competitors market share




Countries reporting 0% competitors market share





#### Freight market opening

Market shares of competitors in national markets



3 countries with highest competitors market share




Countries reporting 0% competitors market share





### Demand for new talents in rail



Proportion of staff more than 50 years old

EU average 2016



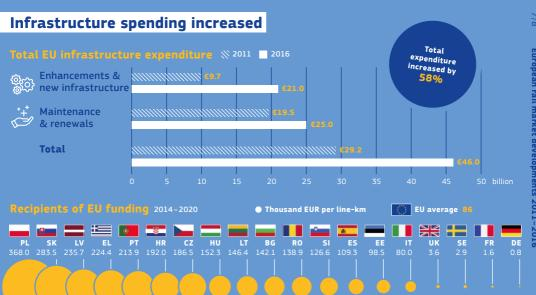
Proportion of female staff

EU average 2016



21%





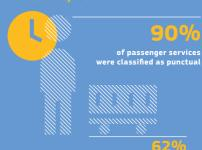


# Rail is the safest mode of land transport

#### Fatalities per billion passenger-km 2011-2015



#### Punctuality 2016



of freight services were classified as punctual

Note: data on freigh are incomplete