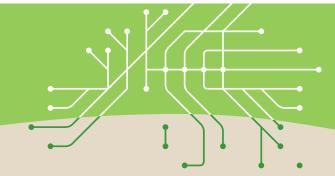
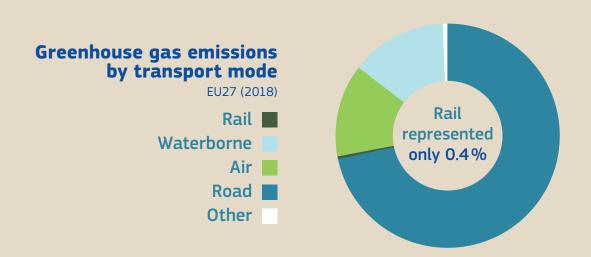


RAIL

- a sustainable transport mode



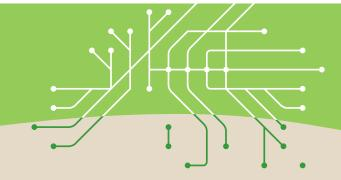
A key contributor to the EU's 2050 climate neutrality goal



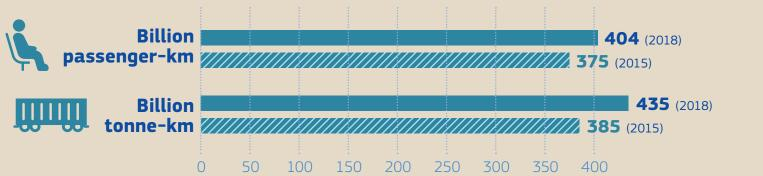




RAIL: WINNING OVER both passengers and goods



Traffic development



+2.5% from 2015 to 2018*

+4.1% from 2015 to 2018*

Proportion of cross-border traffic

EU27 (2018)

7% Passenger traffic

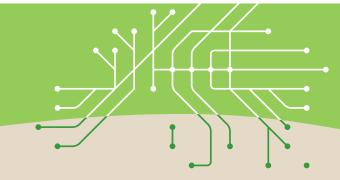




52% Freight traffic



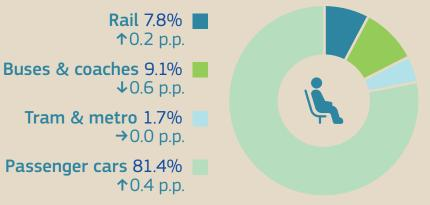
RAIL TRANSPORT potential still underexploited



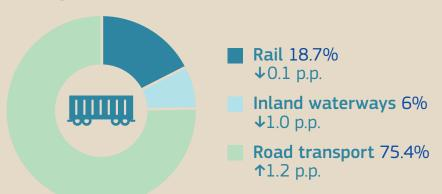
Land modal share

EU27 (2015-2018)

Passenger transport



Freight transport*



80%

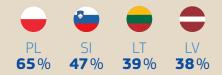
of all train kilometres run are passenger services
EU27 (2018)





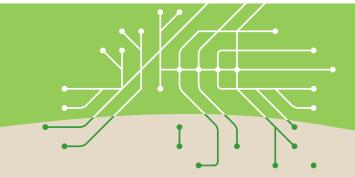








MORE CHOICE for passengers



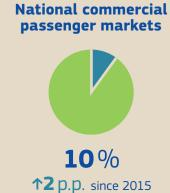
Rail market share of alternative operators

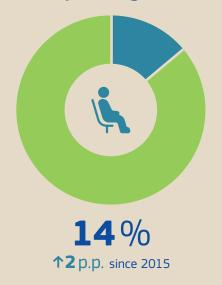
EU27 (2018)

Alternative operators

Incumbents

National passenger markets







of rail passenger services* are run under a public service obligation (PSO) EU27 (2018)

*in passenger-km





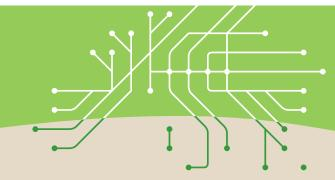
A DYNAMIC FREIGHT MARKET and increasing congestion

Freight market

EU27 (2018)

- Market share of alternative operators
- Market share of the incumbents





A congested network

The length
of tracks declared
congested
more than doubled
between
2015 and 2018.

In congestion, freight traffic (domestic & international) are seldom prioritised.



CONNECTING

people and businesses

Total length of rail network: 201 000 km

EU27 (2018)

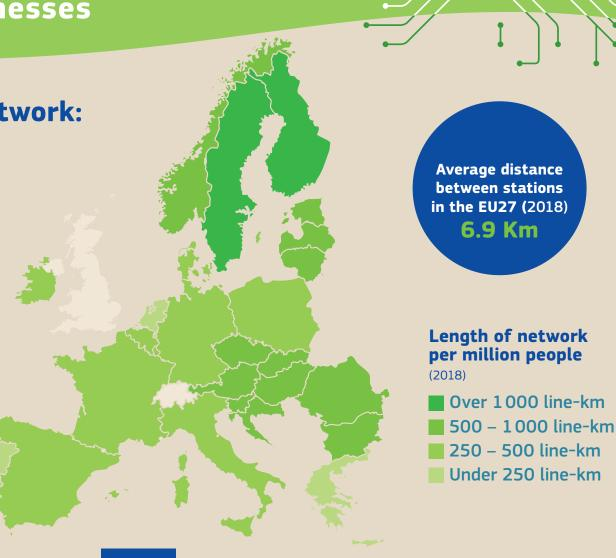
Around

75%

of total train-kilometres travelled by electricity-powered trains

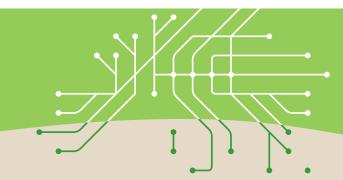
9169 km

High-speed network by the end of 2019 + 1300 km (+17%) between 2015 and 2019

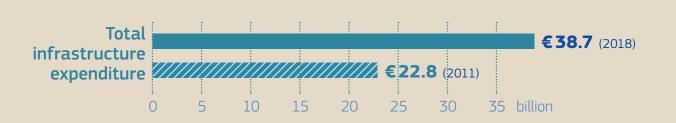




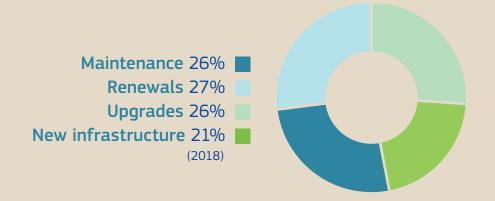
PUBLIC FUNDING IS ESSENTIAL for infrastructure operation and investment

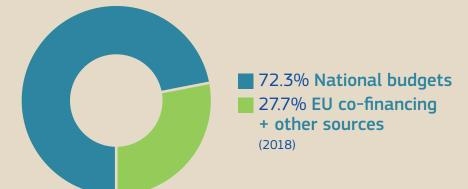






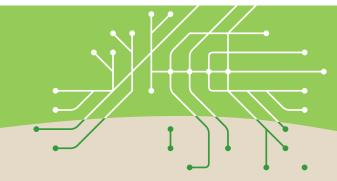
EUR 87
infrastructure
expenditure
per inhabitant
in 2018 (EU27)








THE RAIL SECTOR REMAINS a key employer in the EU economy



In 2018 over **916 000** people were employed in the EU27 railway sector



Staff employed by railway undertakings

527000

(2018)



Staff employed by infrastructure managers

389000

Demand for new talent in rail persists

Proportion of staff of main railway undertakings older than 50 years



42.4%

Proportion of staff of main infrastructure managers older than 50 years



46.5% EU27 average (2018)

Proportion of women in railway workforce



21%EU27 average (2018)